

Rotary actuator fail-safe for adjusting dampers in technical building installations

- Air damper size up to approx. 0.5 m<sup>2</sup>
- Torque motor 2.5 Nm
- Nominal voltage AC 100...240 V
- Control Open/close
- with integrated auxiliary switch



## **Technical data**

	ectr	ادما	4	2+2
E	ectr	ca	a	ата



Nominal voltage	AC 100240 V
Nominal voltage frequency	50/60 Hz
Nominal voltage range	AC 85265 V
Power consumption in operation	2.5 W
Power consumption in rest position	1.5 W
Power consumption for wire sizing	5 VA
Auxiliary switch	1x SPDT, 0100%
Switching capacity auxiliary switch	1 mA3 A (0.5 A inductive), DC 5 VAC 250 V
Connection supply / control	Cable 1 m, 2x 0.75 mm <sup>2</sup>
Connection auxiliary switch	Cable 1 m, 3 x 0.75 mm²
Parallel operation	Yes (note the performance data)
	2511
Torque motor	2.5 Nm
Torque fail cafe	2 F Nm

#### **Functional data**

Torque motor	2.5 Nm
Torque fail-safe	2.5 Nm
Direction of motion motor	selectable by mounting L/R
Direction of motion fail-safe	selectable by mounting L/R
Manual override	No
Angle of rotation	Max. 95°
Angle of rotation note	adjustable starting at 37% in 2.5% steps (with mechanical end stop)
Running time motor	75 s / 90°
Running time fail-safe	<25 s / 90°
Sound power level, motor	50 dB(A)
Mechanical interface	Universal shaft clamp 612.7 mm
Position indication	Mechanical
Service life	Min. 60'000 fail-safe positions
Protection class IEC/EN	II reinforced insulation

# Safety data

Protection class IEC/EN	II, reinforced insulation
Protection class auxiliary switch IEC/EN	II, reinforced insulation
Degree of protection IEC/EN	IP42
EMC	CE according to 2014/30/EU
Low voltage directive	CE according to 2014/35/EU
Certification IEC/EN	IEC/EN 60730-1 and IEC/EN 60730-2-14
Hygiene test	According to VDI 6022 Part 1 / SWKI VA 104-01, cleanable and disinfectable, low emission
Type of action	Type 1.AA.B
Overvoltage category	III
Rated impulse voltage supply / control	4 kV
· · · · · · · · · · · · · · · · · · ·	· · · · · · · · · · · · · · · · · · ·







#### **Technical data** Safety data Rated impulse voltage auxiliary switch 4 kV 3 Pollution degree Ambient humidity Max. 95% RH, non-condensing -30...50°C [-22...122°F] Ambient temperature Storage temperature -40...80°C [-40...176°F] maintenance-free Servicing Weight Weight $0.66 \, \mathrm{kg}$

#### Safety notes





- This device has been designed for use in stationary heating, ventilation and air-conditioning
  systems and must not be used outside the specified field of application, especially in aircraft or
  in any other airborne means of transport.
- Outdoor application: only possible in case that no (sea) water, snow, ice, insolation or
  aggressive gases interfere directly with the device and that it is ensured that the ambient
  conditions remain within the thresholds according to the data sheet at any time.
- Caution: Power supply voltage!
- Only authorised specialists may carry out installation. All applicable legal or institutional installation regulations must be complied with during installation.
- The device may only be opened at the manufacturer's site. It does not contain any parts that can be replaced or repaired by the user.
- · Cables must not be removed from the device.
- The device contains electrical and electronic components and must not be disposed of as household refuse. All locally valid regulations and requirements must be observed.

#### **Product features**

Mode of operation

The actuator moves the damper to the operating position at the same time as tensioning the return spring. The damper is turned back to the safety position by spring energy when the supply voltage is interrupted.

Simple direct mounting

Simple direct mounting on the damper shaft with a universal shaft clamp, supplied with an antirotation device to prevent the actuator from rotating.

Adjustable angle of rotation

Adjustable angle of rotation with mechanical end stops.

High functional reliability

The actuator is overload protected, requires no limit switches and automatically stops when the

end stop is reached.

Flexible signalling

With adjustable auxiliary switch (0...100%)

#### Accessories

Mechanical accessories	Description	Туре
	Actuator arm	AH-TF
	Shaft extension 170 mm ø10 mm for damper shaft ø616 mm	AV6-20
	Ball joint suitable for damper crank arm KH8 / KH10	KG10A
	Ball joint suitable for damper crank arm KH8	KG8
	Damper crank arm Slot width 8.2 mm, clamping range ø1018 mm	KH8
	Screw fastening kit	SB-TF
	Angle of rotation limiter, with end stop	ZDB-TF
	Form fit adapter 8x8 mm	ZF8-TF
	Mounting kit for linkage operation for flat and side installation	ZG-TF1
	Anti-rotation mechanism 180 mm, Multipack 20 pcs.	Z-ARS180



## **Electrical installation**



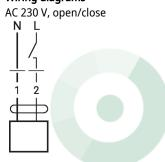
## Caution: Power supply voltage!

Parallel connection of other actuators possible. Observe the performance data.

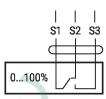
#### Wire colours:

- 1 = blue
- 2 = brown
- S1 = violet
- S2 = red
- S3 = white

## Wiring diagrams

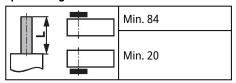


Auxiliary switch



## **Dimensions**

# Spindle length



# Clamping range

01	<b>♦</b> I
612.7	612.7

