

Rotary actuator fail-safe for adjusting dampers in technical building installations

- Air damper size up to approx. 2 m²
- Torque motor 10 Nm
- Nominal voltage AC/DC 24 V
- Control Open/close



Technical data



Ν

ominal voltage	
ominal voltage frequency	

Nominal voltage range

AC 19.2...28.8 V / DC 21.6...28.8 V

Power consumption in operation

6 W

Power consumption in rest position

2.5 W

Power consumption for wire sizing

8.5 VA

Connection supply / control

Cable 1 m, 2x 0.75 mm²

AC/DC 24 V

50/60 Hz

Parallel operation Yes (note the performance data)

Functional data

Safety data

Torque motor	10 Nm
Torque fail-safe	10 Nm

 Direction of motion motor
 selectable by mounting L/R

 Direction of motion fail-safe
 selectable by mounting L/R

 Manual override
 by means of hand crank and locking switch

Angle of rotation Max. 95°

Angle of rotation note adjustable starting at 33% in 2.5% steps (with mechanical end stop)

Running time motor 75 s / 90°

Running time fail-safe <20 s @ -20...50°C / <60 s @ -30°C Sound power level, motor 45 dB(A)

Mechanical interface

Universal shaft clamp 10...25.4 mm

Position indication Mechanical
Service life Min. 60'000 fail-safe positions

Service inc Mills 00 000 full sure positions

Protection class IEC/EN III, Safety Extra-Low Voltage (SELV)

Power source UL Class 2 Supply

Degree of protection IEC/EN IP54

Degree of protection NEMA/UL NEMA 2

Enclosure UL Enclosure Type 2

EMC CE according to 2014/30/EU

Certification IEC/EN IEC/EN 60730-1 and IEC/EN 60730-2-14

UL Approval cULus according to UL60730-1A, UL60730-2-14 and CAN/CSA E60730-1

The UL marking on the actuator depends on the production site, the device is UL-compliant in any case

NF24A • en-gb • 2023-12-11 • Subject to change



Technical data

Safety data	Hygiene test	According to VDI 6022 Part 1 / SWKI VA 104-01, cleanable and disinfectable, low emission
	Type of action	Type 1.AA
	Rated impulse voltage supply / control	0.8 kV
	Pollution degree	3
	Ambient humidity	Max. 95% RH, non-condensing
	Ambient temperature	-3050°C [-22122°F]
	Storage temperature	-4080°C [-40176°F]
	Servicing	maintenance-free
Weight	Weight	2.0 kg
Weight	Servicing	maintenance-free

Safety notes



- This device has been designed for use in stationary heating, ventilation and air-conditioning systems and must not be used outside the specified field of application, especially in aircraft or in any other airborne means of transport.
- Outdoor application: only possible in case that no (sea) water, snow, ice, insolation or
 aggressive gases interfere directly with the device and that it is ensured that the ambient
 conditions remain within the thresholds according to the data sheet at any time.
- Only authorised specialists may carry out installation. All applicable legal or institutional installation regulations must be complied with during installation.
- The device may only be opened at the manufacturer's site. It does not contain any parts that can be replaced or repaired by the user.
- · Cables must not be removed from the device.
- To calculate the torque required, the specifications supplied by the damper manufacturers
 concerning the cross-section and the design, as well as the installation situation and the
 ventilation conditions must be observed.
- The device contains electrical and electronic components and must not be disposed of as household refuse. All locally valid regulations and requirements must be observed.

Product features

Operating mode The actuator moves the damper to the operating position at the same time as tensioning the

return spring. The damper is turned back to the fail-safe position by spring force when the

supply voltage is interrupted.

Simple direct mounting Simple direct mounting on the damper shaft with a universal shaft clamp, supplied with an

anti-rotation device to prevent the actuator from rotating.

Manual override By using the hand crank the damper can be actuated manually and engaged with the locking

switch at any position. Unlocking is carried out manually or automatically by applying the

operating voltage.

Adjustable angle of rotation Adjustable angle of rotation with mechanical end stops.

High functional reliability The actuator is overload protected, requires no limit switches and automatically stops when

the end stop is reached.

Accessories

Electrical accessories	Description	Туре
	Auxiliary switch 2x SPDT	S2A-F
	Feedback potentiometer 1 k Ω	P1000A-F
Mechanical accessories	Description	Туре
	Shaft extension 240 mm ø20 mm for damper shaft ø822.7 mm	AV8-25



Accessories

Description	Туре
End stop indicator	IND-AFB
Shaft clamp reversible, for central mounting, for damper shafts ø12.7 /	K7-2
19.0 / 25.4 mm	
Ball joint suitable for damper crank arm KH8 / KH10	KG10A
Ball joint suitable for damper crank arm KH8	KG8
Damper crank arm Slot width 8.2 mm, clamping range ø1018 mm	KH8
Actuator arm, for 3/4" shafts, clamping range ø1022 mm, Slot width	KH-AFB
8.2 mm	
Form fit insert 10x10 mm, Multipack 20 pcs.	ZF10-NSA-F
Form fit insert 12x12 mm, Multipack 20 pcs.	ZF12-NSA-F
Form fit insert 15x15 mm, Multipack 20 pcs.	ZF15-NSA-F
Form fit insert 16x16 mm, Multipack 20 pcs.	ZF16-NSA-F
Mounting kit for linkage operation for flat and side installation	ZG-AFB
Baseplate extension	Z-SF
Anti-rotation mechanism 230 mm, Multipack 20 pcs.	Z-ARS230L
Hand crank 63 mm	ZKN2-B

Electrical installation



Supply from isolating transformer.

Paralle

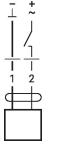
Wire colours:

1 = black

2 = red

Wiring diagrams

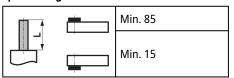
AC/DC 24 V, open/close



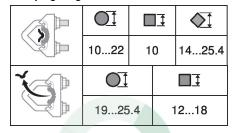


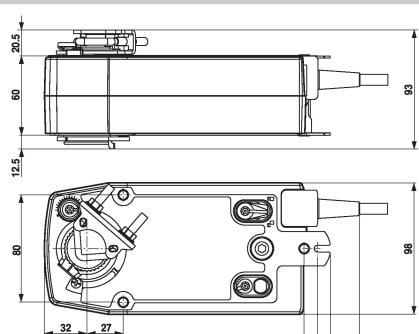
Dimensions

Spindle length



Clamping range





162 172 182