

Rotary actuator fail-safe for adjusting dampers in technical building installations

- Air damper size up to approx. 0.8 m²
- Torque motor 4 Nm
- Nominal voltage AC/DC 24 V
- Control modulating 2...10 V
- Position feedback 2...10 V



Technical data

ГΙ	octrical	4-4-

е	CU	ICa	II (ıa	ta

Nominai voitage	AC/DC 24 V
Nominal voltage frequency	50/60 Hz
Nominal voltage range	AC 19.228.8 V / DC 21.628.8 V
Power consumption in operation	2.5 W
Power consumption in rest position	1 W
Power consumption for wire sizing	5 VA
Connection supply / control	Cable 1 m, 4x 0.75 mm ²
Parallel operation	Yes (note the performance data)
	4 N

Functional data

- di di di operation	res (more and person marries data)
Torque motor	4 Nm
Torque fail-safe	4 Nm
Operating range Y	210 V
Input impedance	100 kΩ
Position feedback U	210 V
Position feedback U note	Max. 0.7 mA
Position accuracy	±5%
Direction of motion motor	selectable with switch L/R
Direction of motion fail-safe	selectable by mounting L/R
Manual override	No
Angle of rotation	Max. 95°
Angle of rotation note	Adjustable 37100% with integrated mechanical limitation
Running time motor	150 s / 90°
Running time fail-safe	<20 s @ -2050°C / <60 s @ -30°C
Sound power level, motor	30 dB(A)
Mechanical interface	Universal shaft clamp 816 mm
Position indication	Mechanical
Service life	Min. 60'000 fail-safe positions
Protection class IEC/EN	III, Safety Extra-Low Voltage (SELV)
Degree of protection IEC/EN	IP54

Safety data

Protection class IEC/EN	III, Safety Extra-Low Voltage (SELV)
Degree of protection IEC/EN	IP54
EMC	CE according to 2014/30/EU
Low voltage directive	CE according to 2014/35/EU
Certification IEC/EN	IEC/EN 60730-1 and IEC/EN 60730-2-14
Hygiene test	According to VDI 6022 Part 1 / SWKI VA 104-01, cleanable and disinfectable, low emission
Type of action	Type 1



Technical data Safety data Rated impulse voltage supply / control 0.8 kV 3 Pollution degree Ambient humidity Max. 95% RH, non-condensing Ambient temperature -30...50°C [-22...122°F] -40...80°C [-40...176°F] Storage temperature maintenance-free Servicing Weight Weight 1.5 kg

Safety notes





- This device has been designed for use in stationary heating, ventilation and air-conditioning systems and must not be used outside the specified field of application, especially in aircraft or in any other airborne means of transport.
- Outdoor application: only possible in case that no (sea) water, snow, ice, insolation or aggressive gases interfere directly with the device and that it is ensured that the ambient conditions remain within the thresholds according to the data sheet at any time.
- Only authorised specialists may carry out installation. All applicable legal or institutional installation regulations must be complied with during installation.
- The device may only be opened at the manufacturer's site. It does not contain any parts that can be replaced or repaired by the user.
- Cables must not be removed from the device.
- To calculate the torque required, the specifications supplied by the damper manufacturers
 concerning the cross-section and the design, as well as the installation situation and the
 ventilation conditions must be observed.
- The device contains electrical and electronic components and must not be disposed of as household refuse. All locally valid regulations and requirements must be observed.

Product features

Operating mode

The actuator is connected with a standard control signal of 0...10 V and moves the damper to the operating position at the same time as tensioning the return spring. The damper is turned back to the fail-safe position by spring force when the supply voltage is interrupted.

Simple direct mounting

Simple direct mounting on the damper shaft with a universal shaft clamp, supplied with an anti-rotation device to prevent the actuator from rotating.

Adjustable angle of rotation

Adjustable angle of rotation with mechanical end stops.

High functional reliability

The actuator is overload protected, requires no limit switches and automatically stops when the end stop is reached.

Accessories

Electrical accessories	Description	Туре
	Auxiliary switch 2x SPDT	S2A-F
	Feedback potentiometer 1 kΩ	P1000A-F
	Signal converter voltage/current 100 kΩ 420 mA, Supply AC/DC 24 V	Z-UIC
	Positioner for wall mounting	SGA24
	Positioner for built-in mounting	SGE24
	Positioner for front-panel mounting	SGF24
	Positioner for wall mounting	CRP24-B1
Mechanical accessories	Description	Туре
	Shaft extension 170 mm ø10 mm for damper shaft ø616 mm	AV6-20
	Shaft clamp reversible, clamping range ø1620 mm	K6-1
	Ball joint suitable for damper crank arm KH8 / KH10	KG10A
	Ball joint suitable for damper crank arm KH8	KG8



Accessories

Description	Туре
Damper crank arm Slot width 8.2 mm, clamping range ø1018 mm	KH8
Actuator arm, clamping range ø816 mm, Slot width 8.2 mm	KH-LF
Angle of rotation limiter, with end stop	ZDB-LF
Form fit adapter 8x8 mm	ZF8-LF
Mounting kit for linkage operation for flat installation	ZG-LF1
Mounting kit for linkage operation for side installation Slot width 6.2	ZG-LF3
mm	
Anti-rotation mechanism 180 mm, Multipack 20 pcs.	Z-ARS180L

7008EH7

Electrical installation



Supply from isolating transformer.

Parallel connection of other actuators possible. Observe the performance data.

Wire colours:

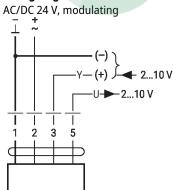
1 = black

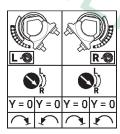
2 = red

3 = white

5 = white

Wiring diagrams



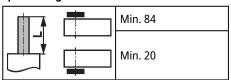


LF24-SR



Dimensions

Spindle length



Clamping range

0]	♦ ፲	
816	816	

